

For product information or design assistance, please contact your local representative or call us at 1-800/547-1940, Ext. 991.

See more at www.TimberForm.com

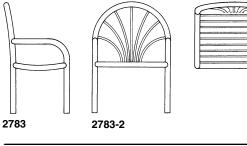
57



TimberForm Willow	Model	Length	Width	Height	Seat Height	Mounting Options
Chair with Armrests	2783-2	2' 2" [660mm]	1' 10" [560mm]	3' 1" [940mm]	1' 4" [405mm]	-E, -P or -L

Material:Powder-coated Schedule 40 steel pipe frame, contoured tubular seat and round rod willow backrest.Options:Mounting method and powder-coating color.

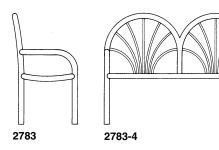
Suggestions: Specify matching litter container 2786 and ash receptacle 2788. Matching planters are available.

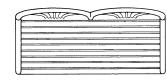


TimberForm Willow	Model	Length	Width	Height	Seat Height	Mounting Options
Settee with Armrests	2783-4	4' 2" [1270mm]	1' 10" [560mm]	3' 1" [940mm]	1' 4" [405mm]	-E, -P or -L

Material:Powder-coated Schedule 40 steel pipe frame, contoured tubular seat and round rod willow backrests.Options:Mounting method and powder-coating color.

Suggestions: Specify matching litter container 2786 and ash receptacle 2788. Matching planters are available.



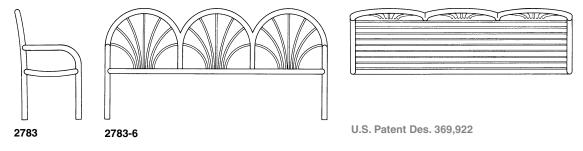


TimberForm Willow	Model	Length	Width	Height	Seat Height	Mounting Options
Bench with Armrests	2783-6	6' 2" [1880mm]	1' 10" [560mm]	3' 1" [940mm]	1' 4" [405mm]	-E, -P or -L

Material: Options: Suggestions:


Powder-coated Schedule 40 steel pipe frame, contoured tubular seat and round rod willow backrests.Mounting method and powder-coating color.

stions: Specify matching litter container 2786 and ash receptacle 2788. Matching planters are available.



"Ior Signature Projects"





TimberForm Willow	Model	Length	Width	Height	Seat Height	Mounting Options
Seat with Armrests	2781-6	6' 2" [1880mm]	1' 8" [510mm]	2' 2" [660mm]	1' 4" [405mm]	-E, -P or -L

Material: Powder-coated Schedule 40 steel pipe frame, contoured tubular seat and round rod willow armrests. **Options:** Mounting method and powder-coating color.

Suggestions: Specify matching litter container 2786 and ash receptacle 2788. Matching planters are available.



58

27 **TimberForm**

TimberForm Willow	Style	Model	Diameter	Height	Mounting Options	
Litter Container	Open Top	2786-OT	1' 9" [535mm]	2' 8" [815mm]	-E, -P or -L	
	Flat Top	2786-FT	1' 9" [535mm]	2' 8" [815mm]	-E, -P or -L	
	Dome Top	2786-DT	1' 9" [535mm]	3' 3" [990mm]	-E, -P or -L	
	Ash/Dome Top	2786-AT	1' 9" [535mm]	3' 2" [965mm]	-E, -P or -L	
	Hamper Top	2786-HT	1' 9" [535mm]	3' 4" [1015mm]	-E, -P or -L	

U.S. Patent Des. 369,914

Material: Options: Notes:

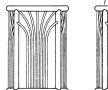
Powder-coated Schedule 40 steel pipe frame and round rod willow surround. Mounting method, powder-coating color. and powder-coated metal liner.

Includes 18-gallon plastic liner. Top matches container unless otherwise specified. Key-locking tops are standard on -FT, -DT and -AT.

U.S. Patent Des. 371,657




2786-OT



2786-FT

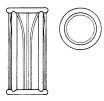
2786-DT 2786-AT



"Standard Capacity"

TimberForm Willow	Model	Diameter	Height	Mounting Options	
Ash Receptacle	2788	1' 2" [355mm]	2' 8" [815mm]	-E or -P	

2786-HT



Material: Powder-coated Schedule 40 steel pipe frame, liner and round rod willow surround. **Options:** Mounting method and powder-coating color.

Notes: Includes matching powder-coated steel ash tray/liner.

2788

For mounting details on these and other products shown in this catalog please see inside back cover.